Jadwa Saudi Equity Fund

Quarterly Statement 1Q 2024

Contents

Investment Objective and Policies	3
Investment Fund Information	3
Fund Expenses	5
Fund Performance	5
Disclaimer	9

Investment Objective and Policies

Jadwa Saudi Equity Fund, an open-ended equity fund, aims to provide long-term capital growth for unitholders by investing in the Saudi equity markets and in shares of Saudi companies or any of their subsidiaries listed on any other stock market in accordance with Shariah investment guidelines.

The below summarizes the investment policy.

The Fund aims to invest its assets in any of the following:

- A) Shares of Saudi Tadawul-listed companies or of any of their subsidiaries listed on any other stock market;
- B) IPOs, secondary issuances, and rights issues to increase the capital of Saudi Companies that are listed or to be listed on the Saudi Market, or that are listed or to be listed on any other global market, and any other related financial instruments:
- C) Other similar Saudi funds;
- D) Fund Manager may invest all assets in short-term Murabaha agreements in the following cases for example but not limited to:
 - a. Lower performance by Saudi Stock Market; and
 - b. Diversification of the Fund's investments to make use of money market returns;
- E) The Fund Manager may reduce the minimum investment in shares of Tadawul-listed Companies, IPOs, secondary offerings and Rights issues from 30% to 0% in the following cases:
 - a. The financial markets are likely to plunge due to the economic conditions globally or regionally;
 - b. The financial markets likely to plunge due to the poor political conditions globally or regionally;
 - c. Lack of attractive investment opportunities;
 - d. Any reason deemed by the Fund Manager to protect the interest of Investors, which may include the bankruptcy declaration by any leading local company, or a large bank, or in the case of sharp deterioration in any of the regional economies which would directly or indirectly impact Fund investments.

Investment Fund Information

Contact information:

Jadwa Investment

A Saudi Closed Joint Stock Company (registration no. 1010228782, Licensed by Capital Market Authority under license number 37-6034

Head Office: P.O. Box 60677, Riyadh 11555, Saudi Arabia. Phone +966 11 279-1111 Fax +966 11 279-1571

Website: www.jadwa.com Email: info@jadwa.com

	Unit Class 'A'	Unit Class 'B'	Unit Class 'C'	Unit Class 'D'		
Inception Date	Sep 27, 2016	Jun 30, 2007	Sep 27, 2016	Feb 24, 2020		
Currency	SAR	SAR	SAR	USD		
Unit price upon offering	100 SAR	100 SAR	100 SAR	10 USD		
Size of the fund	950,504,254.33	934,388,316.51	24,585,355.85	-		
Fund type	Saudi Equity (open ended)					
Risk level	High					

Benchmark:

S&P Saudi Shariah Domestic Index (TR)

Index levels are based on the total float-adjusted market value of index constituents relative to a base period. Index returns include the reinvestment of dividends, if applicable. www.spice-indices.com

Distribution of Income and Gain Policy:

Dividends and/or income are reinvested in the Fund and not paid out or distributed to investors.

Investment in Other Funds:

The fund has not invested in any other funds during the period.

Sub Fund Manager or Investment Advisor:

The fund has no sub fund manager or investment advisor.

Fund statistics (weighted average):

n/a

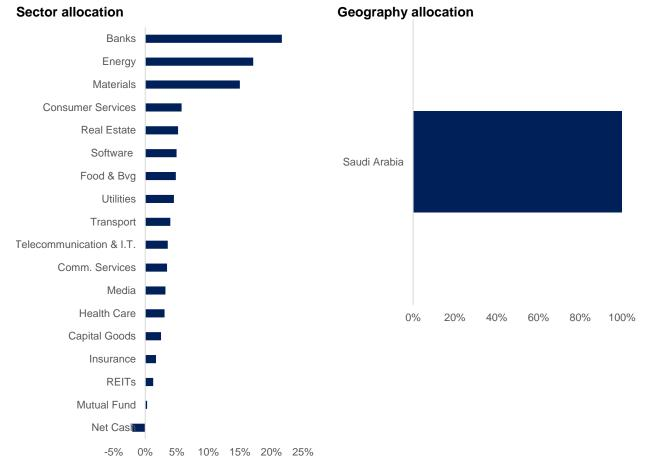
Price information as of 31 March 2024

	Unit Class 'A' SAR	Unit Class 'B' SAR	Unit Class 'C' SAR	Unit Class 'D' USD			
Unit price:	422.9377	1,046.0742	432.4046	10			
Quarterly return:	11.19%	10.96%	11.27%	-			
Dual unit price:		n	/a	•			
Total units of the fund:	2,247,386.12	893,233.34	56,857.29	-			
Total net assets:	950,504,254.33	934,388,316.51	24,585,355.85	-			
P/E ratio		29.61					

Top 10 Holdings

Investment/Security Name	% of AUM
AL RAJHI BANK	14.84%
SAUDI ARABIAN OIL COMPANY	10.69%
ALINMA BANK	5.26%
ELM CO	4.96%
SABIC Agri-Nutrients Co	4.75%
NATIONAL GAS & INDUSTRIALIZA	4.54%
NATIONAL SHIPPING CO OF/THE	4.09%
SAL SAUDI LOGISTICS SERVICES	3.97%
SAUDI DAIRY & FOODSTUFF CO	3.92%
SAUDI INDUSTRIAL INVESTMENT GROUP	3.61%

^{*}as of Jan 1, 2024



*as of Jan 1, 2024

Fund Expenses

Fund information as of 31 March 2024

	Unit Class 'A'		Unit Class 'B'		Unit Class 'C'		Unit Class 'D'	
	Value (SAR)	%	Value (SAR)	%	Value (SAR)	%	Value (USD)	%
Total expense ratio (TER)	3,464,856.43	0.40	5,155,745.06	0.60	72,180.36	0.32	-	-
Borrowing percentage				n/a				
Dealing expenses	195,014.21 0.02 193,947.11 0.02 4,998.49 0.02 -					-	-	
Investment of the fund manager						-		
Distributed profits	n/a							

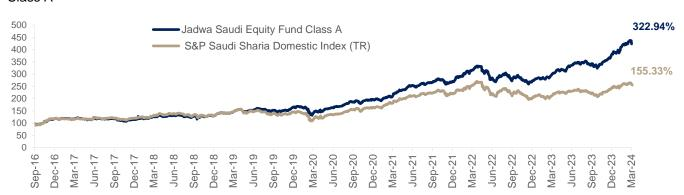
Fund ownership:

Ownership	%
Full Ownership	100%
Usufruct right	0%

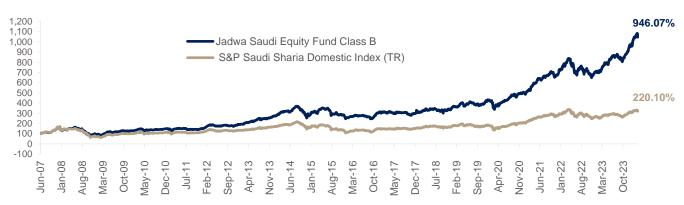
Fund Performance

Performance since inception

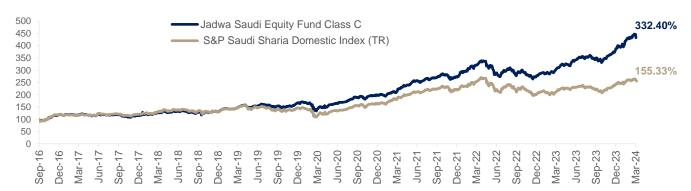
Class A



Class B



Class C



Performance summary

	3-months	Year to date	1-year	3-year	5-year
Fund Unit Class 'A'	11.19%	11.19%	40.54%	92.27%	187.57%
Benchmark	3.77%	3.77%	19.14%	34.05%	72.69%
Variance	7.41%	7.41%	21.41%	58.22%	114.88%

	3-months	Year to date	1-year	3-year	5-year
Fund Unit Class 'B'	10.96%	10.96%	39.41%	87.68%	176.46%
Benchmark	3.77%	3.77%	19.14%	34.05%	72.69%
Variance	7.19%	7.19%	20.28%	53.63%	103.78%

	3-months	Year to date	1-year	3-year	5-year
Fund Unit Class 'C'	11.27%	11.27%	40.98%	94.07%	191.97%
Benchmark	3.77%	3.77%	19.14%	34.05%	72.69%
Variance	7.50%	7.50%	21.85%	60.02%	119.29%

	3-months	Year to date	1-year	3-year	5-year
Fund Unit Class 'D'	-	-	-	-	-
Benchmark	-	-	-	-	-
Variance	-	-	-	-	-

^{*}There were no unitholders in Unit Class 'D'

Risk metrics

Fund Unit Class 'A'	3-months	Year to date	1-year	3-year	5-year
Annualized standard deviation	19.81%	19.81%	15.30%	16.35%	16.67%
Tracking error	2.51%	2.51%	4.64%	4.86%	5.10%
Beta	1.05	1.05	0.91	0.87	0.85
Alpha*	7.41%	7.41%	21.41%	14.07%	11.96%
Information ratio	2.95	2.95	4.61	2.90	2.35
Sharpe ratio	0.51	0.51	2.37	1.31	1.28

^{*}Annualized for periods greater than 1-year

Fund Unit Class 'B'	3-months	Year to date	1-year	3-year	5-year
Annualized standard deviation	19.81%	19.81%	15.29%	16.34%	16.67%
Tracking error	2.51%	2.51%	4.64%	4.86%	5.11%
Beta	1.05	1.05	0.91	0.87	0.85
Alpha*	7.19%	7.19%	20.28%	13.07%	10.99%
Information ratio	2.87	2.87	4.37	2.69	2.15
Sharpe ratio	0.50	0.50	2.30	1.25	1.22

^{*}Annualized for periods greater than 1-year

Fund Unit Class 'C'	3-months	Year to date	1-year	3-year	5-year
Annualized standard deviation	19.82%	19.82%	15.30%	16.36%	16.68%
Tracking error	2.51%	2.51%	4.64%	4.86%	5.10%
Beta	1.05	1.05	0.91	0.87	0.85
Alpha*	7.50%	7.50%	21.85%	14.46%	12.34%
Information ratio	2.98	2.98	4.71	2.98	2.42
Sharpe ratio	0.52	0.52	2.40	1.33	1.30

^{*}Annualized for periods greater than 1-year

Fund Unit Class 'D'	3-months	Year to date	1-year	3-year	5-year
Annualized standard deviation	-	-	-	-	-
Tracking error	-	-	-	-	-
Beta	-	-	-	-	-
Alpha*	-	-	-	-	-
Information ratio	-	-	-	-	-
Sharpe ratio	-	-	-	-	-

^{*}Annualized for periods greater than 1-year *There were no unitholders in Unit Class 'D'

Disclaimer

Material changes

The fund's terms and conditions have been updated to be in line with the new Investment Funds Regulations.

Definitions (risk metrics)

Metric	Description	
Standard deviation	Standard deviation quantifies the dispersion of returns relative to their mean.	
Tracking error	Tracking error is the divergence between the price behavior of a position or a fund and the price behavior of a benchmark.	
Alpha	Measures the fund's value added relative to a benchmark.	
Beta	Beta is a measure of a portfolio's volatility in relation to a benchmark.	
Information ratio	A risk-adjusted measure that compares the performance of a fund relative to a benchm compared to the volatility of those returns.	
Sharpe	A risk-adjusted ratio that measures excess return over a risk-free rate relative to the volatility of a given security or fund.	

Disclaimer

Jadwa Investment or its directors, staff, or affiliates makes no warranty, representation or undertaking whether expressed or implied, nor does it assume any legal liability, whether direct or indirect, or responsibility for the accuracy, completeness, or usefulness of any information that is contained in this material. It is not the intention of this material to be used or deemed as an advice, option or for any action that may take place in future. Unless otherwise stated, all information contained in this material shall not be reproduced, in whole or in part, without the specific written permission of Jadwa Investment. The content of this document is for information purposes only. Jadwa Investment does not hold itself out as providing legal, financial or other advice via this document. Investments in Jadwa's products are governed by their Terms and Conditions. Some products are exposed to foreign currencies and changes in currency exchange rates may have an adverse effect on the value and price. The product's value is subject to fluctuations and the investor may not receive the full amount that is originally invested. The information provided in this document may be changed at any time without prior notice. Past performance is not indicative of future returns. Jadwa Investment is authorized and regulated by the Capital Market Authority of Saudi Arabia.